



exchange program More value for you and your clients



What is the Term-2-Term exchange program?


- ➤ This program allows Banner Life customers who purchased an OPTerm 10,15, 20, 25, 30 or 35-year policy within the last four years (48 months) to move to a longer duration plan at their current attained age with no evidence of insurability required.
- The exchange policy would be a new issue with full coverage, not adjusted by the duration of the original policy.
- > Full commissions would be paid on the net premium increase.

Program overview





Exciting exchange program for your policyholders



Longer duration policies are available: 35- and 40-year term



It's a great value-add and conversion alternative

Who is eligible?

- Banner Life OPTerm 10, 15, 20, 25, 30 and 35 policies with effective dates within the past 4 years (48 months)
- The insured must be within the exchanged policy issue ages, based on nearest birthday (see policy specs)
- Policies within our retention

Who is excluded?



- If the original term policy is currently being waived under Waiver of Premium benefit, the policy is not eligible for exchange
- If the original policy has a flat extra, the policy is not eligible for exchange
- Term policies that are partially or fully reinsured are not eligible for the exchange program. Coverage amounts greater than those listed below are reinsured
- If the insured is currently a NY resident, they will not be eligible for the program

Age	Preferred Plus to Table 4	Table 5 through Table 12
20 - 75	\$2,000,000	\$500,000

Note: The limit applies to total face amount per insured, so if an insured has multiple policies, it is possible they are above the limits with the combinations of policies.

What needs to be provided?

The following items must be submitted:



Complete Guaranteed Exchange Form LP198



Original term policy can either be returned at time of submission of the Guaranteed Exchange Form or as a delivery requirement



If the original policy is lost or destroyed, complete the lost policy certification section of this form



If premiums are to be paid via electronic funds transfer (EFT), complete form EFT -LP183



Completed state specific Accelerated Death Benefit Disclosure form -ADBDISC-CA (CA), ADBDISC-1 (DC, DE, ND, SD), ADBDISC-FL (FL), ICC11ADBMA (MA), ADBDISC-MT (MT), ICC11ADB-D (all other states)



Completed state specific replacement forms LF211, (AR), LU1072 (CA, IL), LF209CA (CA), LF-138 (FL), LF192 (GA), LF142 (IN), LF187A (KS), LF187B (KS), LF149 (OK), LF149A (OK), LF204 (all other states).



Policy projection for new exchanged product

Note: All forms do not need wet signatures on submission and can be completed via DocuSign. Policy owner must sign and date the exchange forms.



Submit forms to:

bannerprogram@lgamerica.com before the end of the exchange period eligibility (48 months from the effective date of the policy being exchanged)

What happens on the back-end?





Delivery of the new policy lapses the old

A new policy is issued. Policy number sequence is 25B for Banner Life

Any pro-rated premiums are refunded

A paper policy is mailed to the GA (unless you suppressed paper print). It is also available for download

Complete the delivery requirements using your preferred method

Note: if the original policy was set up for eDelivery, the exchanged policy will be sent eDelivery also.

How to complete the delivery requirements



Delivery requirements

Email to:

bannerprogram@lgamerica.com

or

Upload the delivery requirements through the document upload feature on the Partner Dashboard

or

Mail the delivery requirements directly to the LGA home office

Checks

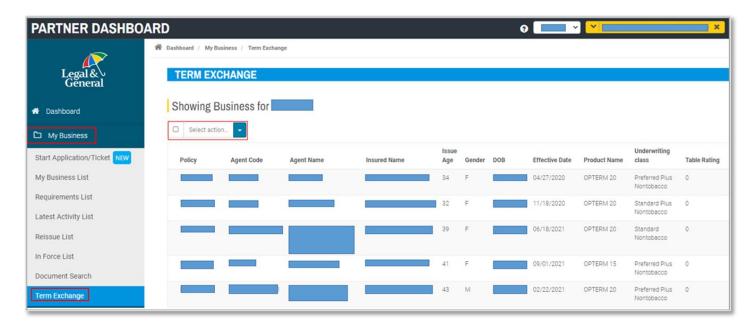
Upload checks through Check 21 using the document upload feature on the Partner Dashboard

or

Mail the check directly to the LGA home office

How to download eligible policies





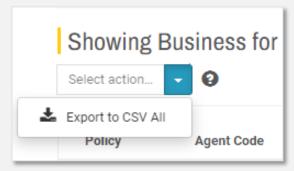
Step 1:

You can view all eligible policies for the agency or a specific agent by entering their agent number or name in **Select a Broker**

Navigate to the **My Business** tab and click on **Term Exchange**

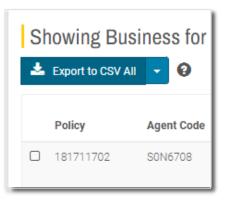
From here you can sort the list by clicking on any of the headers such as agent, insured, effective date, and more.

Step 2:



To download the policies into an excel spreadsheet, click on the arrow next to Select Action and select Export to CSV All

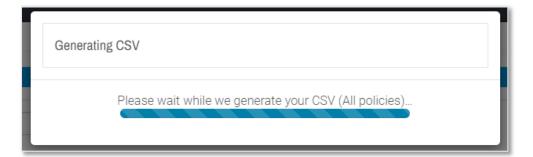
Step 3:





You can download all policies by clicking on **Export to CSV All** or you can select specific policies by clicking on the box

Step 4:



Once you have made your selection, click on **Export to CSV** again to generate your report

Step 5:

Generating CSV	×
Your CSV has been generated.	
	_

Once the report has been generated click View it Now

Frequently asked questions



- Q. Can the face amount on the newly exchanged policy be higher or lower than the original term policy?
- A. No, the original term policy must be exchanged for the same coverage amount.
- Q. Does the suicide period and contestability period start over on the new exchanged policy?
- A. No, the suicide period and contestability period are based on the effective date of the original term policy and do not start over on the new issue. This is stated in an amendment in the new policy.
- Q. Is this exchange program for a limited time?
- A. No.

- Q. How do we quote?
- A. Run illustration on new product at current age.
- Q. Why would someone want to do an exchange?
- A. The insured may need coverage for a longer period than they originally anticipated. This exchange is a way to extend coverage without having to provide medical evidence of insurability.
- Q. How many times can an exchange be completed?
- A. Once per policy.



Recap of benefits and highlights





No medical needed (includes rated cases)



A fast and easy process



Full commissions are paid on Net Premium Increase



New policy review opportunities to share with your clients



Conversion alternative



Longer duration policies are available: 35- and 40-year term

Available resources





Download our client letter on the landing page



Dive into eligible case reports on Partner Dashboard under the My **Business List tab**



View all necessary forms on Partner Dashboard under the Forms section



Find all these resources and more on our landing page

Let's get started >

Questions?

Contact bannerprogram@lgamerica.com

